
RACE HORSE WATCH

REVIEW 2017

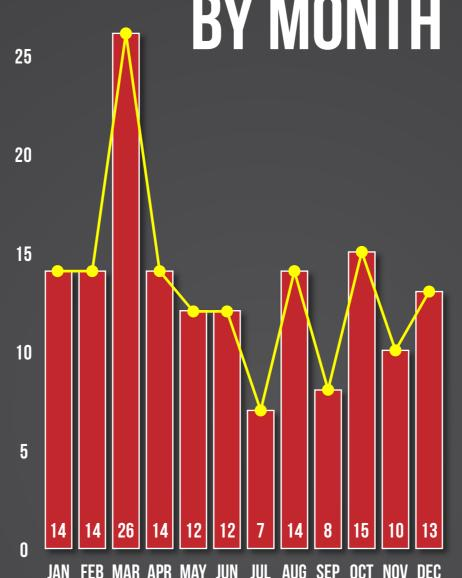
159 HORSE DEATHS IN 2017

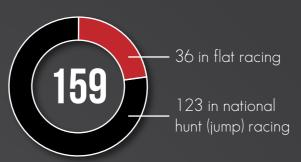


RACING INJURIES THAT KILL HORSES

Broken neck Broken back Broken pelvis Broken shoulder O Heart attack Smashed knee Torn tendon Broken cannon bone Broken pastern bones

HORSE DEATHS BY MONTH 30 25





HORSE DEATHS

123 national hunt (jump) racing

63

Chase races Hurdle races National hunt

flat races

36 flat racing

Flat races on turf

Flat races

on artificial surfaces

CHELTENHAM HORSE DEATHS

2016 **10 DEATHS 2015** 6 DEATHS

12 DEATHS

Cheltenham and Southwell have had the highest number of deaths for the past 3 years (2015, 2016, 2017) of any of the 60 racecourses in Britain.

50 racecourses in total had one or more horses die in 2017.



www.animalaid.org.uk www.horsedeathwatch.com

